





1200 Series - LumenTruss

Lighting without hot spots! Here is a profile designed to ensure that the LED source is invisible, offering uniform and soft lighting for the eyes. A compact and versatile luminaire!



4260 Series - LumenTruss

A new compact profile has been added to this thin series! Profile 4260 provides accent lighting at an angle of 53° to highlight products on shelves or to cut out the underside of cabinets. Even better, the phantom brackets perfectly conceal the surface installation. Ideal for commercial or residential applications.







PUR-LED - PMC Lighting

The E3095-pūr-led™ is constructed from an extruded aluminum housing combined with internal components made from die formed cold rolled steel to create direct wall grazing distribution.



2400 Series - LumenTruss


Offering lighting without hot spots at a 45-degree angle from a corner, this series excels at maximizing appeal of the products in POP stands, while maintaining a minimalist style. This profile includes a long lens fitting system to maximize its long term durability. With a type A mounting channel in the back, you can easily join multiple sections with a type A straight joiner or use it to pass and hide the wiring behind the profile.




L6PER - Mojo Illumination

The L6PER recessed mounted perimeter direct linear LED Luminaire is a slim rectilinear profile suitable for individual or continuous row mounting. Diffuse Lambertian, Asymmetric and Wall Graze Distributions and available in 2" or 3" nominal aperture sizes.







OMEGA TRIMLESS KIT - MODERN & STUNNING

AN INSTANT CLASSIC

The Omega trimless kit is our new favorite LED Recessed luminaire! Minimalist with the newest in technology. The kit is available in silver, white or black. One of the advantages is that it is designed to be plastered into ceilings to give a seamless appearance. A great choice to get a clean and modern look.



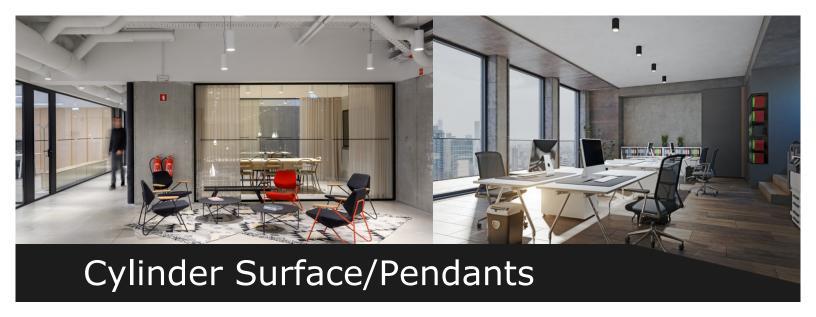




Kit Trimless Black

Kit Trimless Silver

Kit Trimless White







Cylinders Series - U-Technology

Introducing the Rhythm Series LED Cylinder Fixtures. Engineered to combine beautiful and powerful lighting with the flexibility of cylindrical fixture lighting. They feature ultra low-glare TIR optics technology and up to 192 product configurations with multiple CCT, power, beam angle, and trim options.



Pipes S & C - Intra Lighting

The simple shape is neutral and widely generic to fit easily anywhere. Thanks to a variety of applications, an uncompromising performance and high efficiency, it has the power to point the attention and to create a special atmosphere in a space.








CMF Series - U-Technology


A robust and versatile option for commercial ceiling lighting. The CMF Series is suitable for virtually any project and with up to 324 combinations of size, mounting options and switchable settings, this fixture is one of our most flexible yet. They include convenient onboard switches, advanced back-lit LED technology, and are available in three dynamic sizes for consistent area lighting in projects such as offices, schools, clinics, hospitals, shopping centers and much more.



SILEÄ - PMC Lighting

With the introduction of Sileä, PMC provides a full family of luminaires that offers high-efficiency lighting in a shallow plenum application. Designed for office lighting but equally applicable in lobbies, foyers, conference spaces and break-out facilities, this innovative product family addresses the critical need for quality illumination in the slimmest profile possible.







N1R - Mojo Illumination

Rectilinear performance linear product family. Luminous regressed lens cavity offers High Performance optics balancing widespread distribution, precise cutoff and glare control. Integral driver for ease of installation.



ArcX - PMC Lighting

Marrying shape with style and versatillity and efficiency. ArcX modules allow construction of a wide variety of system contours and shapes msking each lighting application truly unique.







ArcX - PMC Lighting

Marrying shape and style with versatility and efficiency. ArcX modules allow construction of a wide variety of system contours and shapes making each lighting application truly unique.



SkyRail Pendant - U-Technology

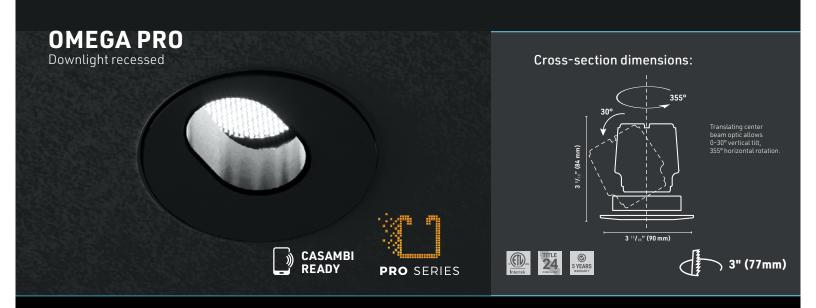
Powerful, direct-AC luminaires connect together to create endless lengths and patterns for stunning linear lighting with no limits. The aluminum luminaires suspend from the ceiling with high-grade aircraft cables and feature universal input voltage, selectable CCT, and are available in 4 lengths and 3 connectors for endless versatility.



N1S - Mojo Illumination

Rectilinear performance linear product family. Luminous regressed lens cavity offers High Performance optics balancing widespread distribution, precise cutoff and glare control. Integral driver for ease of installation.






Discretion doesn't have to mean anonymity. Omega Pro combines style with power. Its vast collection of options allows it to fully integrate with the architecture and offers full control of the lighting effects. Combined with the Casambi™ system, each light output can be controlled separately. A solution adapted to the needs of modern architecture.



FEATURES

- Anti-glare reflector design UGR \leq 19 Available in 6 W (IC rated) and 9 W (requires an IC box to be IC rated)
- Three different beam angle options: 22°, 36° and 60°
 Reproduces the crisp white light of an MR16 halogen lamp
- 50 000 hours lifespan
- High CRI of 90+
- Discreet look and sleek design
- Dimmable with ELV dimming 120V AC or 0/10V dimming 120/277 VAC
- For installation in dry locations only



Omega Pro ordering sheet

LUMINOSITY

COLOR TEMPERATURE

BEAM ANGLE

USAGE

POWER SUPPLY

Recessed downlight

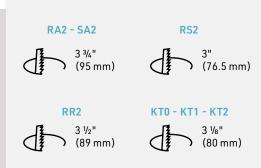


OMEGA

4" Recessed Downlight



Trims dimensions:









The quality of light of this Series is comparable to that of a halogen lamp offering crisp, directional light which perfectly highlights surroundings. It offers a CRI of 90 and glare-control reflector design.

This small LED module provides higher lumen performance than an LED lamp and is very easy to install. Without the need of a housing, it is installed directly in the ceiling using torsion springs and most models are IC rated. The LED module is fitted with an external dimmable driver. Omega is also offering style, discretion and flexibility with a wide selection of interchangeable trims and accessories.



FEATURES

- Anti-glare reflector design UGR ≤ 19
- Available in 6 W (IC rated) and 9W with three different beam angle options: 22°, 36° and 60°
- Reproduces the crisp white light of an MR16 halogen lamp
- 50 000 hours lifespan
- High CRI of 90
- Discreet look and sleek design
- Dimmable
- For installation in dry locations only. **RS2** (Round shower) is the only trim that can be used in both dry and damp locations.



Omega ordering sheet

Recessed downlight





